MPR: 24.75% Mar'24 Inflation Rate: 33.20% FY 2023 Real GDP: 2.74%

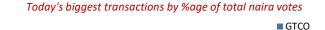
Equities Market Plunges with N599 billion Loss as ASI Dips by 1.04%; Naira Depreciates by 1.07% to ₦1,148.14 Against Dollar in FX Market.....

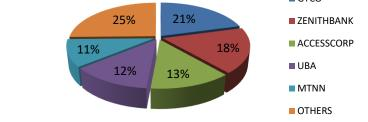
The equities market witnessed continued downward momentum, resulting in a substantial market loss of N599 billion by the session's close. The All-Share Index declined sharply by 1.04% to 100,717.21 points, with the year-to-date return decreasing to 34.70%. Correspondingly, the market capitalization of listed equities also fell by 1.04% to N56.96 trillion. Bears dominated the market, with 50 declining stocks outnumbering 7 gainers. Notable losers included CORNERST, ELLAHLAKES, FIDELITYBANK, JAPAULGOLD, and VITAFOAM, each experiencing a share price loss of -10.00%. However, there were a few gainers, such as MORISON, THOMASWY, UNIVINSURE, OMATEK, NSLTECH, VERITASKAP, and ABCTRANS, with share price gains of 9.96%, 8.63%, 5.56%, 3.80%, 3.45%, 3.13%, and 1.43%, respectively. Trading activity on the NGX showed a slight improvement with total volume and value increasing by 23.65% and 16.91%, totaling 403.89 million units and N8.38 billion, respectively. However, the total deals for the day declined by 5.63% to 10,170 trades. Sectoral performance was largely bearish, with the Banking, Insurance, Consumer, and Industrial Goods indices posting losses of 5.75%, 3.27%, 1.02%, and 0.06%, respectively. The Oil/Gas sector exhibited a lull performance. As the session concluded, ACCESSCORP emerged as the most traded security in terms of volume, transacting 62.93 million units across 1,109 trades, while GTCO led in traded value at N1.74 billion.

TENIOR



**Cowry** 





MARKET STATISTICS	CLOSE	PREVIOUS	TODAY'S%	YTD %
All Share Index (ASI)	100,717.21	101,777.12	(1.04)	34.696
Deals	10,170	10,777	(5.63)	
Volume (millions)	403.89	326.64	23.65	
Value ( <del>N</del> ' Millions)	8,381.63	7,169.20	16.91	
Market Cap (\' billions)	56,962.00	57,560.69	(1.04)	39.212

SECTORED INDICES	CLOSE	PREVIOUS	TODAY'S % $\Delta$
NGX BANKING	807.65	856.92	-5.75
NGX INSURANCE	377.85	390.62	-3.27
NGX CONSUMER GOODS	1,588.02	1,604.32	-1.02
NGX OIL/GAS	1,290.74	1,290.74	0.00
NGX IND	4,813.84	4,816.72	-0.06
Source: NGX, Cowry Research			

	TENOR	NIBO	JR as @ 16/0	4/2024	NIBOR as	@ 15/04/2024	PPT
	Overnight		31.3800		2	9.9000	1.48
	1 Month		23.4200		2	0.02	
	3 Months		24.0800		2	-0.32	
	6 Months		24.9200		2	-0.13	
1	Source: FMDQ						
	TENOR	NITT	NITTY as @ 16/04/2024 NITTY as @ 15/04/2024				РРТ
	1Month		14.9400		15.1500		-0.21
	3 Months		16.9800 16.7800			0.20	
	6 Months		19.3300	0 19.1700		0.16	
	12 Months		24.9000		24.	5500	0.35
1	Source: FMDQ						
	Bond Nan	ne	Maturity (Years)	Bid Price	Daily ∆	Offeryield	Yield YTD PPT ∆
	16.29% FGN MAR 2027	I	10	93.95	0.00	19.06%	0.060
	12.50% FGN MAR 2035	1	15	70.38	0.00	19.02%	0.041
	16.25% FGN APR 2037	I	20	87.21	0.00	18.92%	0.035

NIPOP 20 @ 15/04/2024

NUPOP as @ 16/04/2024

Source: FMDQ

12.98% FGN

MAR 2050

30

EurobondName	Maturity (Years)	Bid Price	Daily ∆	Offer Yield	Yield YTD PPT Δ
6.50 NOV 28, 2027	10	91.88	-0.84	9.19%	- 0.001
7.69% FEB 23, 2038	20	77.09	-1.91	10.94%	0.008
7.62% NOV 28, 2047	30	72.70	-1.97	10.85%	0.009

71.22

0.00

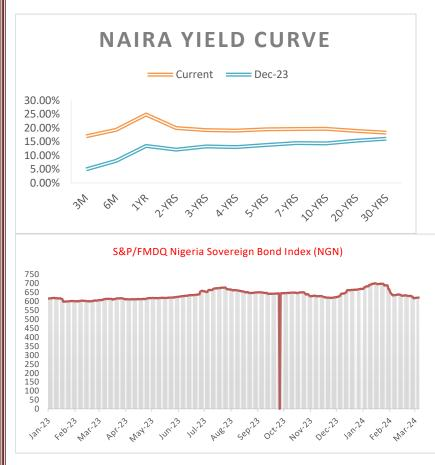
18.30%

0.022

Source: FMDQ

This report is produced by the Research Desk, Cowry Asset Management Limited (COWRY) as a guideline for Clients that intend to invest in securities on the basis of their own investment decision without relying completely on the information contained herein. The opinion contained herein is for information purposes only and does not constitute any offer or solicitation to enter into any trading transaction. While care has been taken in preparing this document, no responsibility or liability whatsoever is accepted by any member of COWRY for errors, omission of facts, and any direct or consequential loss arising from the use of this report or its contents.





USD/NGN Exchange Rate	16/04/2024	Previous	Daily %
I&E FX	₦1,148.14	₩1,136.04	1.07%
Parallel	₩1,080	₩1,080	0.00%

Major Currencies & Commodities	16/04/2024	Daily %	Yearly %
EURUSD	1.0644	0.16%	-2.61%.
GBPUSD	1.246	0.11%	0.65%
USDZAR	18.9889	0.04%	3.80%
USDEGP	48.5362	0.48%	57.33%
Crude Oil, \$/bbl	85.027	-0.45%.	5.30%
Brent, \$/bbl	89.568	-0.59%.	6.13%
Natural Gas, \$/MMBtu	1.687	-0.27%.	-25.78%.
Coal, \$/T	136.5	2.06%	-27.01%.
Gold, \$/t.oz	2369.39	-0.63%.	18.84%
Wheat, \$/Bu	544.7	-1.28%.	-21.83%.
Palm Oil, MYR/T	4074	-3.05%.	11.98%
Cocoa, \$/T	10647	-2.94%.	255.08%

### **Money Market**

In the money market, the Overnight NIBOR increased by 148bps to close at 31.38%, indicating a shortage of liquidity in the system. Likewise, Key money market rates like the open repo rate (OPR) and overnight lending rate (OVN) surged to conclude at 30.39% and 31.36%, respectively.

In the Nigerian Interbank Treasury Bills market, the Nigerian Interbank Treasury Bills True Yield (NITTY) increased across tenors for most maturities. However, the secondary market for Nigerian Treasury Bills experienced positive trading activity, leading to a decline in the average yield by 0.01% to 17.46%.

## Bond Market

In the secondary market for FGN Bonds, the average yield declined marginally by 0.03% to close at 19.27%.

In Nigeria's sovereign Eurobonds market, trading activity exhibited a bearish trend, resulting in a rise in the average yield by 0.33% to reach 10.19%

### Foreign Exchange Market

In the foreign exchange market, the Naira depreciated by 1.07% at the official market, closing at N1,148.14 to the dollar from N1,136.04 per dollar the previous day. In the Parallel market, the Naira closed at N1,080 to the dollar.

### Global Commodity Market

At 3:30 p.m. GMT+1, oil prices experienced a notable downturn, characterized by a negative shift. Specifically, Brent crude saw a decline of 0.59%, settling at \$89.57 per barrel, while WTI crude also exhibited a decrease, dipping by 0.45% to \$85.03 per barrel.

Source: FMDQ, Trading Economics, OilPrice.com, S&P Dow Jones, Cowry Research

#### IMPORTANT DISCLOSURES

This report is produced by the Research Desk, Cowry Asset Management Limited (COWRY) as a guideline for Clients that intend to invest in securities on the basis of their own investment decision without relying completely on the information contained herein. The opinion contained herein is for information purposes only and does not constitute any offer or solicitation to enter into any trading transaction. While care has been taken in preparing this document, no responsibility or liability whatsoever is accepted by any member of COWRY for errors, omission of facts, and any direct or consequential loss arising from the use of this report or its contents.



Corporate Bond Issuer	Description	Issue Date	Maturity Date	Coupon (%)	Yield (%)	Daily ∆
DANGOTE CEMENT PLC	11.25 DANGCEM IA 30-MAY-2024	26-May-21	30-May-24	11.25	17.98	0.26
FLOUR MILLS OF NIGERIA PLC	11.10 FLOURMILLS IIIB 27-FEB-2025	27-Feb-20	27-Feb-25	11.10	23.65	0.01
LAPO MFB SPV PLC	13.00 LAPO MFB II 30-MAR-2025	30-Mar-20	30-Mar-25	13.00	21.04	0.01
DANGOTE CEMENT PLC	12.50 DANGCEM I 30-APR-2025	24-Apr-20	30-Apr-25	12.50	22.73	0.02
UNITED CAPITAL PLC	12.50 UNICAP I 28-MAY-2025	28-May-20	28-May-25	12.50	21.63	0.01
PARTHIAN PARTNERS FUNDING SPV PLC	13.50 PAPF SPV I 27-Jul-2025	27-Jul-22	27-Jul-25	13.50	21.78	0.01
UNION BANK OF NIGERIA PLC	15.75 UNION II 3-SEP-2025	07-Sep-18	03-Sep-25	15.75	20.99	0.01
STERLING INV. MGT. PLC	16.25 STERLING INV. II 6-OCT-2025	05-Oct-18	06-Oct-25	16.25	23.22	0.01
WEMA FUNDING SPV PLC	16.50 WEMA FUNDING SPV II 12-OCT- 2025	12-Oct-18	12-Oct-25	16.50	23.26	0.01
CORONATION MB FUNDING SPV PLC	6.25 CORO MB SPV I 30-NOV-2025	30-Nov-20	30-Nov-25	6.25	21.79	0.01
FLOUR MILLS OF NIGERIA PLC	5.50 FLOURMILLS IV A 15-DEC-2025	14-Dec-20	15-Dec-25	5.50	20.37	0.01
CARDINALSTONE FINANCING SPV PLC	7.00 CARDINAL SPV I 30-DEC-2025	30-Dec-20	30-Dec-25	7.00	20.86	0.01
FSDH FUNDING SPV PLC	8.50 FSDH SPV PLC IA 16-FEB-2026	16-Feb-21	16-Feb-26	8.50	20.26	0.00
FSDH FUNDING SPV PLC	8.00 FSDH SPV PLC IB 16-FEB-2026	16-Feb-21	16-Feb-26	8.00	20.26	0.00
MECURE INDUSTRIES FUNDING SPV PLC	13.00 MECURE SPV PLC I 31-MAR-2026	31-Mar-21	31-Mar-26	13.00	22.65	0.01
FLOUR MILLS OF NIGERIA PLC	14.5 FLOURMILL I 9-MAY-2026	09-May-23	09-May-26	14.50	21.19	0.01
DANGOTE CEMENT PLC	12.50 DANGCEM IB 30-MAY-2026	26-May-21	30-May-26	12.50	20.15	-0.01
ACCESS BANK PLC	15.50 ACCESS BANK 23-JUL-2026	23-Jul-19	23-Jul-26	15.50	22.39	0.01
MTN NIGERIA COMMUNICATIONS PLC	13.50 MTNN IA 30-SEP-2026	30-Sep-22	30-Sep-26	13.50	20.11	0.00
SUNDRY FOODS FUNDING SPV PLC	13.50 SUNDRY SPV PLC I 15-DEC-2026	15-Dec-21	15-Dec-26	13.50	20.73	0.01
EAT & GO FINANCE SPV PLC	14.25 EAT & GO FINANCE SPV 17-DEC- 2026	17-Dec-19	17-Dec-26	14.25	22.28	0.01
DANGOTE CEMENT PLC	11.85 DANGCEM IIA 30-APR-2027	27-Apr-22	30-Apr-27	11.85	20.35	0.19
AXXELA FUNDING 1 PLC	14.30 AXXELA I 20-MAY-2027	20-May-20	20-May-27	14.30	22.09	0.00
ACCELEREX SPV PLC	14.00 ACSP I 15-JUN-2027	15-Jun-22	15-Jun-27	14.00	22.38	0.00
NOVAMBL INVESTMENTS SPV PLC	12.00 NOVAMBL SPV I 23-JUL-2027	23-Jul-20	23-Jul-27	12.00	23.37	0.14
UNICAP	15.00 UNICAP II 14-SEP-2027	14-Sep-22	14-Sep-27	15.00	21.41	0.11
*NMRC	7.20 NMRC III 2-NOV-2027	02-Nov-20	02-Nov-27	7.20	22.71	0.00
VIATHAN FUNDING PLC	16.00 VIATHAN (GTD) 14-DEC-2027	15-Dec-17	14-Dec-27	16.00	20.15	-0.01

### www.cowryasset.com

### IMPORTANT DISCLOSURES

This report is produced by the Research Desk, Cowry Asset Management Limited (COWRY) as a guideline for Clients that intend to invest in securities on the basis of their own investment decision without relying completely on the information contained herein. The opinion contained herein is for information purposes only and does not constitute any offer or solicitation to enter into any trading transaction. While care has been taken in preparing this document, no responsibility or liability whatsoever is accepted by any member of COWRY for errors, omission of facts, and any direct or consequential loss arising from the use of this report or its contents.



Corporate Bond Issuer	Description	Issue Date	Maturity Date	Coupon (%)	Yield (%)	Daily ∆
FLOUR MILLS OF NIGERIA PLC	6.25 FLOURMILLS IV B 14-DEC-2027	14-Dec-20	14-Dec-27	6.25	21.12	0.05
BUA CEMENT PLC	7.50 BUACEM I 30-DEC-2027	30-Dec-20	30-Dec-27	7.50	20.19	0.00
*ARADEL HOLDINGS PLC	17.00 ARAD I 13-JAN-2028	13-Jan-23	13-Jan-28	17.00	20.15	0.04
MTN NIGERIA COMMUNICATIONS PLC	13.00 MTN COM PLC I 5-MAY-2028	05-May-21	05-May-28	13.00	20.44	0.07
DANGOTE CEMENT PLC	13.50 DANGCEM IC 30-MAY-2028	26-May-21	30-May-28	13.50	20.51	-0.02
C&I LEASING PLC	15.50 C&I LEASING II 3-JUN-2028	03-Jun-21	03-Jun-28	15.50	21.76	0.00
CERPAC RECEIVABLES FUNDING SPV PLC	14.50 CERPAC-SPV III 15-JUL-2028	10-Sep-21	15-Jul-28	14.50	22.47	0.07
SUNDRY FOODS FUNDING SPV PLC	16.00 SUNDRY SPV PLC II 23-OCT-2028	23-Oct-23	23-Oct-28	16.00	20.46	0.19
ARDOVA PLC	13.30 ARDOVA PLC IA 12-NOV-2028	12-Nov-21	12-Nov-28	13.30	20.64	0.00
EAT & GO FINANCE SPV PLC	13.25 EAT & GO FINANCE SPV 8-MAR-2029	08-Mar-22	08-Mar-29	13.25	22.40	0.16
PRESCO PLC	12.85 PRESCO PLC 5-APR-2029	05-Apr-22	05-Apr-29	12.85	21.29	0.15
DANGOTE CEMENT PLC	12.35 DANGCEM IIB 30-APR-2029	27-Apr-22	30-Apr-29	12.35	20.73	0.00
UNION BANK OF NIGERIA PLC	16.20 UNION III 27-JUN-2029	27-Jun-19	27-Jun-29	16.20	22.98	0.00
DANGOTE INDUSTRIES FUNDING PLC	12.75 DANGIFP IA 19-JUL-2029	19-Jul-22	19-Jul-29	12.75	21.48	0.00
GEREGU POWER PLC	14.50 GERP 128-JUL-2029	28-Jul-22	28-Jul-29	14.50	22.23	0.19
*NMRC	14.90 NMRC I 29-JUL-2030	29-Jul-15	29-Jul-30	14.90	20.46	0.04
TSL SPV PLC	10.00 TSL SPV I (GTD) 6-OCT-2030	06-Oct-20	06-Oct-30	10.00	22.01	0.14
FBNQ MB FUNDING SPV PLC	6.25 FBNQ MB SPV II 16-DEC-2030	16-Dec-20	16-Dec-30	6.25	20.74	0.00
FIDELITY BANK PLC	8.50 FIDELITY I 7-JAN-2031	07-Jan-21	07-Jan-31	8.50	20.74	0.00
PRIMERO BRT SECURITISATION SPV PLC	17.00 PRIMERO BRT-SPV 27-OCT-2031	24-May-19	27-Oct-31	17.00	22.56	0.00
MTN NIGERIA COMMUNICATIONS PLC	12.75 MTN COM PLC II 4-NOV-2031	04-Nov-21	04-Nov-31	12.75	20.73	0.00
ARDOVA PLC	13.65 ARDOVA PLC IB 12-NOV-2031	12-Nov-21	12-Nov-31	13.65	21.21	0.01
GPC-SPV COMPANY PLC	13.00 GPC SPV PLC (GTD) 23-NOV-2031	23-Nov-21	23-Nov-31	13.00	20.56	-0.01
PAT DIGITAL INFRA FUND SPV PLC	13.25 PAT SPV PLC (GTD) 2-FEB-2032	02-Feb-22	02-Feb-32	13.25	20.85	-0.01
DANGOTE CEMENT PLC	13.00 DANGCEM IIC 30-APR-2032	27-Apr-22	30-Apr-32	13.00	21.37	0.00
DANGOTE CEMENT PLC	13.00 DANGCEM IIC 30-APR-2032	19-Jul-22	19-Jul-32	13.50	21.59	0.00
MTN NIGERIA COMMUNICATIONS PLC	14.50 MTNN IB 30-SEP-2032	30-Sep-22	30-Sep-32	14.50	20.89	0.00
DANGOTE INDUSTRIES FUNDING PLC	13.50 DANGIFP IB 19-JUL-2032	19-Jul-22	19-Jul-32	16.75	21.90	0.00
*NMRC	13.80 NMRC II 15-MAR-2033	21-May-18	15-Mar-33	13.80	20.66	0.00
GEL UTILITY FUNDING SPV PLC	15.15 GEL UTILITY-SPV (GTD) 28-AUG-2034	28-Aug-19	28-Aug-34	15.15	21.31	0.00
LFZC FUNDING SPV PLC	13.25 LFZC II 16-MAR-2042	10-May-22	16-Mar-42	13.25	19.93	0.01
LFZC FUNDING SPV PLC	15.25 LFZC III 29-MAR-2043	29-Mar-23	29-Mar-43	19.76	19.86	0.00
FCMB GROUP PLC	16.00 FCMB I (PERP)	16-Feb-23	-	16.00	21.53	-0.03
FCMB GROUP PLC	16.00 FCMB II (PERP)	24-Oct-23	-	16.00	20.76	-0.01

### www.cowryasset.com

#### IMPORTANT DISCLOSURES

This report is produced by the Research Desk, Cowry Asset Management Limited (COWRY) as a guideline for Clients that intend to invest in securities on the basis of their own investment decision without relying completely on the information contained herein. The opinion contained herein is for information purposes only and does not constitute any offer or solicitation to enter into any trading transaction. While care has been taken in preparing this document, no responsibility or liability whatsoever is accepted by any member of COWRY for errors, omission of facts, and any direct or consequential loss arising from the use of this report or its contents.



www.cowryasset.com

#### IMPORTANT DISCLOSURES

This report is produced by the Research Desk, Cowry Asset Management Limited (COWRY) as a guideline for Clients that intend to invest in securities on the basis of their own investment decision without relying completely on the information contained herein. The opinion contained herein is for information purposes only and does not constitute any offer or solicitation to enter into any trading transaction. While care has been taken in preparing this document, no responsibility or liability whatsoever is accepted by any member of COWRY for errors, omission of facts, and any direct or consequential loss arising from the use of this report or its contents.